

GRABAU factsheet



Ringstraße 33b, 23845 Grabau Germany

GPS 53.811570, 10.266104



Sven Wichmann +49 15114858233 SvenWichmann@eurofins.com

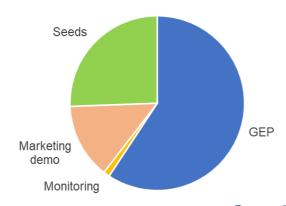


4 Field Technicians



Field Network of 30 Farmers
Trial radius up to 50km

Core Services







Schleswig-Holstein, Germany Maritime EPPO Zone North GLP Zone



GEP Studies

Expert Services



Specialist Equipment

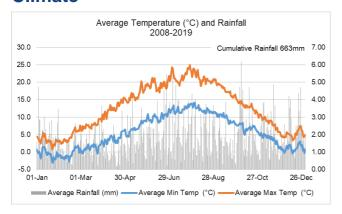


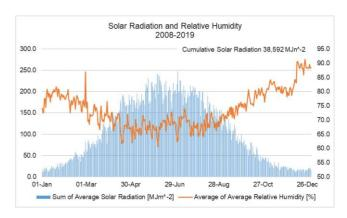
Drill/Planter



Combine Harvester

Climate





Farming practices





MAIN CROPS			J	F	M	Α	M	J	J	Α	S	0	N	D
Winter oilseed rape (BRSNW)	40-60 seeds/m²	2,5-5 T/ha												
Winter barley (HORVW)	250-350 seeds/m²	7-9 T/ha												
Winter wheat (TRZAW)	250-450 seeds/m²	7-10 T/ha												
Triticale (TTLRI)	250-350 seeds/m²	6-8 T/ha												
Corn (ZEAMX) silage	8-12 seeds/m²	8-10 T/ha												
Corn (ZEAMX) grain	8-12 seeds/m²	8-10 T/ha												

Niche Crops

Spring barley, Winter oats, Rye, Peas

